

First Title Insurance plc Solvency & Financial Condition Report

(For financial year ended 31 December 2021)

Contents

Summary	4
Directors' statement in respect of the SFCR for the year ended 31 December 2021	4
A. Business and performance	
A.2 Underwriting performance	6
A.3 Investment performance	7
A.4 Performance of other activities	7
A.5 Any other information	7
B. System of governanceB.1 General information on the system of governance	
B.2 Fit and proper requirements	9
B.3 Risk management system including the Own Risk and Solvency Assessment	9
B.4 Internal control system	10
B.5 Internal audit function	
B.6 Actuarial function	10
B.7 Outsourcing	11
B.8 Any other information	11
C. Risk profile C.1 Underwriting risk	
C.2 Market risk	
C.3 Credit and counterparty default risk	13
C.4 Liquidity risk	13
C.5 Operational risk	13
C.6 Other material risks	13
C.7 Any other information	14
D. Valuation for solvency purposes D.1 Assets	
D.2 Technical provisions	16
D.3 Other liabilities	
D.4 Alternative method for valuation	
D.5 Any other information	
E. Capital management E.1 Own funds	
E.2 Solvency capital requirement and minimum capital requirement	19
E.3 Use of the duration-based equity risk sub-module in the calculation of the solvency ca	ipital requirement 20

E.4 Differences between the standard formula and any internal model used	20
E.5 Non-compliance with the minimum capital requirement and non-compliance with the solvency capital requirement	20
E.6 Any other information	20
Appendix A – High level process flow for the ORSA	21
Glossary	22
Financial Data	23

Summary

First Title Insurance plc (First Title) is an insurance company based in the United Kingdom (UK) that provides title insurance to the UK market. Title insurance is classified as miscellaneous financial loss business and is a no-fault insurance policy that can protect from a wide range of title risks associated with buying and owning a property. It covers legal expenses and costs in resolving the problem or compensates for loss.

Historically, First Title also provided title insurance directly to non-UK European markets. However, on 28 April 2020, First Title completed a transfer of all non-UK European policies, under Part VII of the Financial Services and Markets Act, to First European Title Insurance Company Limited (First European), an insurance company within the wider First American Financial Corporation group, which has its base of operations in Malta (the Part VII transfer). Following the Part VII transfer, First European commenced providing title insurance to non-UK European markets, with reinsurance cover provided by First Title on all policies issued by First European since that date. This reinsurance cover provided by First Title is classified as non-proportional reinsurance business.

In past years, First Title also wrote England & Wales solicitors' professional indemnity insurance. The board of First Title decided to cease writing this line of business with effect from 1 October 2015 and it is therefore in run-off. As at 31 December 2021, this line of business represented 1% of the statutory accounts value of insurance liabilities net of reinsurance.

This solvency and financial condition report (SFCR) provides information on First Title and an overview of business and performance, system of governance, risk profile, valuation for solvency purposes and capital management. Ultimate responsibility for this report and these areas lies with the board of First Title.

In the year ended 31 December 2021, First Title reported a statutory accounts profit after tax of $\pounds 2.3$ m, which compares to $\pounds 0.6$ m in the prior year, an increase of $\pounds 1.7$ m. This significant increase in profitability reflects a much improved underwriting performance with a balance on the technical account of $\pounds 1.6$ m profit compared to a loss of $\pounds 0.7$ m in the prior year. The uplift in underwriting profits was a result of an improved economic environment following partial recovery from the global Covid-19 pandemic and a more buoyant residential property market which benefitted from reduced rates of Stamp Duty Land Tax, together with an increased share of that residential title insurance market. The investment performance in the year generated profits of $\pounds 1.2$ m which, together with the underwriting result resulted in a profit before tax of $\pounds 2.8$ m. The increase in the value of investments reflected the positive trends in global markets in the year.

On a Solvency II valuation basis, eligible own funds increased by ± 3.4 m from ± 28.0 m to ± 31.4 m. The increase reflected the retained profit for the year on a Solvency II basis was more than the retained profit on a UK GAAP basis due to the changes in value of the net technical provisions valued on a Solvency II basis compared to a UK GAAP basis. Net technical provisions increased by ± 0.1 m year-on-year in the statutory accounts whereas there was a decrease of ± 1.2 m year-on-year on a Solvency II valuation basis.

First Title's eligible own funds solely comprise tier 1 unrestricted amounts classified as basic own funds. The solvency capital requirement (SCR) at the year-end increased by £2.5m from £11.4m to £13.9m. Overall, therefore, the ratio of eligible own funds to SCR decreased from 246% to 226%. The minimum capital requirement (MCR) increased from £3.3m to £3.5m. First Title fully complied with the SCR and MCR throughout the year.

There have been no material changes to the system of governance, the risk profile or financial stability of First Title during the reporting period other than as set out above. First Title operates the universally recognised three lines of defence model in respect of the governance of risk, as more fully set out in section B below.

First Title's most material risk is underwriting risk, followed by market risk, the combination of which account for the majority of First Title's SCR. These and other less significant risks are considered more fully in section C below.

First Title has not used any transitional arrangements in the calculation of its eligible own funds or SCR.

Directors' statement in respect of the SFCR for the year ended 31 December 2021

We acknowledge our responsibility for preparing the SFCR in all material respects in accordance with the PRA Rules and the Solvency II Regulations.

We are satisfied that:

- a) Throughout the financial year in question, the insurer has complied in all material respects with the requirements of the PRA Rules and the Solvency II Regulations as applicable to the insurer; and
- b) It is reasonable to believe that the insurer has continued so to comply and will continue so to comply in future.

Varde

Signed:

Date:

John Maidens 7 April 2022

4

A. Business and performance

A.1 Business

First Title is a public company limited by shares and incorporated in England & Wales with the registered company number 01112603. First Title is authorised by the Prudential Regulation Authority (PRA) and regulated by the Financial Conduct Authority (FCA) and the PRA. Group supervision is also undertaken by the PRA. Further details of First Title's regulation can be found on The Financial Services Register at https://register.fca.org.uk, where First Title has the reference number 202103.

Contact details for the PRA:

20 Moorgate, London, EC2R 6DA Telephone: 020 7601 4444

Contact details for the FCA:

12 Endeavour Square, London, E20 1JN Telephone: 0800 111 6768 (UK); +44 (0) 20 7066 1000 (abroad)

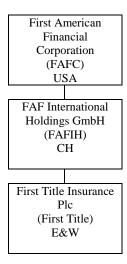
consumer.queries@fca.org.uk

The external auditor for the year ended 31 December 2021 was PricewaterhouseCoopers LLP:

7 More London Riverside, London, SE1 2RD Telephone: +44 (0) 20 7583 5000

First Title is a wholly owned subsidiary of FAF International Holdings GmbH (FAFIH), a company incorporated in Switzerland. FAFIH is a wholly owned subsidiary of First American Financial Corporation (FAFC). FAFC is a public company incorporated in the United States of America and listed on the New York Stock Exchange (NYSE: FAF).

A simplified group structure identifying where First Title is located within the worldwide group is shown below:



First Title has no subsidiaries or investments in jointly owned entities or associates.

First Title currently issues title insurance directly in the UK market and provides reinsurance to First European on title insurance issued by that company in non-UK European markets. Title insurance is classified as miscellaneous financial loss business and is a no-fault insurance policy that can protect from a wide range of title risks associated with buying and owning a property. It covers legal expenses and costs in resolving the problem or compensates for loss. First Title used to issue professional indemnity insurance to England & Wales solicitors, but ceased underwriting this business with effect from 1 October 2015.

Significant business or other events that have occurred over the reporting period that have had a material impact on First Title include the ongoing impact of the global Covid-19 pandemic, as more fully set out at A.5 below.

A.2 Underwriting performance

The tables below analyse the underwriting performance for each of the years 2021 and 2020 into material lines of business and geographical areas.

The profit in 2021 of £1.6m (before investment income and taxation) was an increase of £2.3m on the prior year loss of £0.7m. This reflects an increase in gross premiums earned of £3.1m plus a reduction in claim costs of £0.3mil less the increase in the cost of reinsurance of £0.2m and in operating expenses of £0.9m.

First Title's combined operating ratio, being the ratio of net claims incurred and operating expenses to net premiums earned, decreased to 88% during 2021 (2020: 107%).

	2021 Performance				
	General liability insurance (UK)	Miscellaneous financial loss (UK)	Miscellaneous financial loss (Europe ex UK)	Non- proportional reinsurance (Europe ex UK)	Total
	£'000	£'000	£'000	£'000	£'000
Gross premiums earned	-	12,814	-	460	13,274
Reinsurance premium		(529)		(14)	(543)
Net premiums earned		12,285		446	12,731
Gross claims incurred	(1,582)	1,097	-	60	(425)
Reinsurers' share of claims	1,187	(165)		(10)	1,012
Net claims incurred	(395)	932		50	587
Underwriting result	395	11,353		396	12,144
Operating expenses					(10,568)
Balance on technical account					1,576

	2020 Performance				
	General liability insurance (UK)	Miscellaneous financial loss (UK)	Miscellaneous financial loss (Europe ex UK)	Non- proportional reinsurance (Europe ex UK)	Total
	£'000	£'000	£'000	£'000	£'000
Gross premiums earned	-	8,996	1,012	188	10,196
Reinsurance premium	-	(287)	(30)	(5)	(322)
Net premiums earned		8,709	982	183	9,874
Gross claims incurred	(207)	783	287	28	891
Reinsurers' share of claims	137	64	(200)	(15)	(14)
Net claims incurred	(70)	847	87	13	877
Underwriting result	70	7,862	895	170	8,997
Operating expenses					(9,688)
Balance on technical account					(691)

A.3 Investment performance

The investment performance for 2021 is detailed below, together with the prior year comparative:

	2021	2020
	£'000	£'000
Income from corporate bonds	627	561
Income from government bonds	22	69
Income from equities	170	144
Income from other investments	3	19
	822	793
Gains / (Losses) on the realisation of investments	310	(890)
Less accumulated unrealised (gains) / losses from prior years	(329)	357
Loss on disposal of investments	(19)	(533)
Unrealised gains on investments	409	1,116
Total investment income	1,212	1,376

Investment management expenses included within operating expenses disclosed above in A.2 Underwriting performance were £141,000 during 2021 (2020: £132,000).

It can be confirmed that, during 2021, there were no:

- gains or losses on investments recognised directly in equity;
- investments in securitisations; or
- other material items of income and expenses relating to investments which have not been disclosed above.

A.4 Performance of other activities

There was no other material income and no other material expenses incurred in either 2021 or 2020.

Operating expenses in A.2, above, include operating lease charges in respect of properties, amounting to £467,000 in 2021 (2020: £455,000). First Title does not have any finance leases.

A.5 Any other information

The key events that materially impacted upon First Title during 2021 were the global Covid-19 pandemic, although the impact was much reduced compared to the prior year, and gaining an increased share of the residential title insurance market having secured a significant new source of business in the last third of the year.

First Title was well prepared to manage the impact of the global Covid-19 pandemic, and operations were able to continue without detriment to First Title's policyholders and other stakeholders. Similarly, First Title was very well capitalised to manage the impact upon its solvency and financial position. The impact of the pandemic was much reduced compared to the prior year as residential and commercial real estate markets recovered significantly.

B. System of governance

B.1 General information on the system of governance

First Title is committed to high standards of governance and transparency and has in place a governance structure to support this that the board considers is appropriate for the nature, scale and complexity of the risks inherent in the business. The governance structure has not materially changed during the year.

The board meets at least four times a year, and the executive team meets monthly. In addition, there are a number of committees, each of which has board representation. These committees meet regularly, with minutes and reports provided to the board / executive team to assist with oversight, strategic discussions and the maintenance of effective systems and controls.

The following committees have been appointed by, and operate under terms of reference set by, the board to assist them in satisfying their responsibilities:

Committee	Key roles and responsibilities
Audit	To oversee both the internal and external audit activities of First Title, ensuring that these audit
	activities can be carried out free from interference to maintain independence and objectivity.
Claims	To oversee the management and progress of higher value individual and classes of claims.
Reserving	To oversee the appropriateness of the technical provisions set on a gross and net basis including
	the review of actuarial reports assessing the best estimate technical provisions.
Risk	To oversee First Title's risk management framework including strategic decisions and policies
	on risk management; the setting of risk appetite and tolerance; and the identification,
	measurement, management, monitoring and reporting of risk.
Underwriting	To oversee the underwriting of risk including the development of underwriting guidelines;
	changes in underwriting criteria and policy wording; the setting of underwriting criteria and
	limits; and the evaluation of any issues notified by the claims committee.

In addition to the internal control functions listed in B.3, B.4, B.5 and B.6, the following key functions were also identified and in place during the reporting period:

Key function	Key roles and responsibilities
Claims	Undertakes claims handling and panel management of claims.
Finance	Ensures efficient and timely delivery of relevant and accurate financial and regulatory
	reporting, as well as the provision of capital and investment management information.
Human resources (HR)	Formulates, develops and implements effective HR strategies, policies and procedures
	including strategic aspects of change management, training & development, resourcing, plus
	pay and reward management.
Information technology (IT)	Implementation of IT strategy, and responsibility for development, operations, strategy and
	project services, delivering efficient and effective IT solutions in all aspects of the business.
Legal	Advising and reporting to the board on changes in legislation, managing projects to implement
	operational changes.
Underwriting	Contributes to the development and implementation of underwriting policy and strategy across
	UK underwriting and business.

Board members are appointed to ensure that First Title has in place a range of skills and competence at its most senior level to ensure there is appropriate scrutiny and good governance.

All key policies are approved by the board. This includes policies to support governance, underwriting performance and the internal control functions.

First Title's remuneration policy applies to all members of staff; it seeks to ensure that good corporate governance is maintained and that:

- First Title is able to attract, develop and retain high-performing and motivated employees;
- employees are offered a competitive and market-aligned remuneration package, making fixed salaries a significant remuneration component;
- employees feel encouraged to create sustainable results; and
- goals set for staff are aligned with First Title's business strategies and long term goals.

Members of staff receive fixed remuneration, determined by the role and position of the individual employee, including professional experience, skills, responsibility, job complexity and local market conditions.

In addition, staff may receive a discretionary performance related payment based upon First Title's financial results and individual performance.

Sales staff may participate in commission schemes, which are set annually on an individual basis with a maximum cap per policy and per year and are designed to encourage individual performance without excessive risk-taking.

Executive directors have specific performance targets based on financial and non-financial metrics that reflect First Title's short and long-term objectives. They are reviewed and approved by FAFC along with overall remuneration packages.

Non-executive directors receive fixed fees and do not receive performance-related remuneration.

Other benefits are awarded on the basis of individual employment contracts and local market practice and may include pension, death in service, private medical insurance and car allowance.

All First Title employees are automatically enrolled into the defined contribution group personal pensions plan, the assets of which are held separately from First Title and independently administered.

During the reporting period, two directors participated in the First American Financial Corporation 2010 incentive compensation plan, which granted them restricted stock units that vest 25% per year over the four years from the date of grant.

First Title's primary reinsurer in respect of the title insurance line of business is with a subsidiary of FAFC, First American Title Insurance Company (FATIC). There were no other material transactions with shareholders or management during the reporting period.

B.2 Fit and proper requirements

First Title has in place a policy setting out the procedure to be followed to ensure that all relevant employees are assessed as, and remain, fit and proper in the discharge of their functions. The core objectives of the policy are:

- to ensure that the Senior Managers and Certification Regime of the PRA and FCA is complied with;
- to ensure that, on appointment, individuals are competent to perform their role and meet with the fit and proper standard;
- to ensure ongoing competency and fitness;
- to provide a basis and process for the identification and notification of any potential, perceived or real conflicts of interest;
- to ensure that all individuals are aware of the policy, and that they are under a duty to report any areas of concern; and
- to ensure the appropriate regulator is notified when changes or amendments are made, or when any regulatory issues arise.

Compliance with the policy is the responsibility of the chief executive officer. In assessing whether or not an approved person or potential approved person is fit and proper, their CV will be reviewed and consideration given to their educational and technical qualifications, competence and experience relative to their duties or proposed duties, and these will be examined during an in-depth interview. Professional, personal and regulatory references will be obtained and reviewed as appropriate. A number of additional searches will be conducted including checks of criminal convictions, disciplinary proceedings, regulatory disqualifications and solvency.

The policy sets out that it is the responsibility of every relevant employee to ensure that they continue to meet the fitness requirements and that First Title will support them in this obligation by providing appropriate training. First Title monitor ongoing compliance through annual declarations, annual conduct checks for regulatory disqualification and repeat criminal record checks on at least a three-year rolling basis.

B.3 Risk management system including the Own Risk and Solvency Assessment

Risk management is embedded within First Title, through a risk management framework, which has been designed and implemented to support strategy, assist stakeholder confidence and to ensure that risk is identified, managed, monitored and controlled as far as it can be. The risk function is also responsible for the production of the Own Risk and Solvency Assessment (ORSA) with the risk management framework used to support this.

The risk management framework also supports the board in the implementation of strategy and the ongoing assessment of this, in the following way:



- **Board:** Ownership of risk at board level, setting strategic objectives and risk appetite.
- Business: Own the risks within their own areas and are accountable for risk.
- **Risk function:** Provides support and advice to the business to manage risks. Assists with the embedding and operation of the risk management strategies and policies.
- Risk committee: Assists the board in satisfying their responsibilities in respect of risk.

Risks to First Title are monitored on an ongoing basis, with departments asked to consider any material changes at least quarterly. Reporting by the risk function is carried out and reviewed monthly. Quarterly risk reporting, including risk profile, is completed and provided to the risk committee along with supporting documentation.

Documented policies and procedures are in place in relation to the risk management framework and the ORSA, with the key policies reviewed and approved by the board.

The ORSA is completed at least annually. It incorporates an assessment of the strategy over the next five-year period and assesses First Title's solvency needs on a best estimate basis and under a number of stressed scenarios. The ORSA also considers whether the risk and capital profile remains appropriate and includes a review of capital management. Whenever a strategic change is considered, or a prescribed material predefined event occurs, the ORSA will be performed. Pre-defined events include, for example, acquisitions, significant new products, reduction of solvency below critical values, significant changes in regulation or a significant governance failure.

The high-level ORSA process can be found at Appendix A.

B.4 Internal control system

Each of the internal control functions comprising risk, internal audit, compliance and actuarial have the necessary resources, remit and authority to provide oversight and challenge within First Title. First Title operates the universally recognised three lines of defence model to provide assurance internally, as well as to all external stakeholders. The internal audit function is independent and all other control functions are operationally independent.

Compliance is ultimately the responsibility of all members of staff within the identified control framework, with the ethos of compliance with regulation and good governance communicated by the board. The compliance function is an internal function. It is responsible for providing compliance advice to the business and ensuring regulations are complied with via a cycle of reviews and control checking. The compliance function reports to the board on the outcome of the reviews and makes recommendations to enable compliance with changes to regulatory requirements.

B.5 Internal audit function

Internal audit is outsourced to FAFC, which then sub-outsourced this to RSM Risk Assurance Services LLP (RSM) for the audits conducted during 2021. Internal audit reports directly to the audit committee consisting entirely of non-executive directors. The function carries out a cycle of audits, as agreed by the audit committee, following a risk-based approach with focus placed on identified key functions, providing assurance to the board and to the business. To ensure that the independence of internal audit is maintained, internal auditors do not have direct operational responsibility or authority over any of the activities audited. Accordingly, they will not implement internal controls, develop procedures, install systems, prepare records, or engage in any other activity that may impair judgement.

B.6 Actuarial function

The actuarial function is outsourced to Milliman LLP. The actuarial function is overseen by the chief executive officer. Milliman LLP attends various committees, including the reserving committee, throughout the year. The function provides assurance and assistance in relation to claims

and reserving, regulatory reporting and the identification and assessment of risk. In addition to the annual reserving report Milliman LLP provides to the board a formal annual actuarial function holder report.

B.7 Outsourcing

In addition to the outsourcing of the internal audit function and the actuarial function, the following activities are also considered critical outsourced functions:

Investment management: Arrangements are in place with third party investment managers, Investec Wealth & Investments Ltd, to manage First Title's portfolio of bond and equity investments. This relationship is overseen by the chief financial officer. Investment guidelines are agreed by the board. Management information on investments is reviewed by the board and the risk committee.

Claims handling for England & Wales solicitors' professional indemnity insurance: Arrangements are in place with an external firm of solicitors, which provide services to support the day-to-day requirements of claims handling in this area. Formal contractual arrangements are in place, which include mandates, authorisation levels and general expectations when working on behalf of First Title.

B.8 Any other information

There have been no material changes in the system of governance during the reporting period.

Internal audit provides the board with independent assessments of the adequacy of First Title's system of governance. The board considers that First Title's system of governance is appropriate to the size, nature and complexity of the business.

C. Risk profile

First Title's risk profile is regularly reviewed and communicated to the board.

Within the time period of this report, First Title continued to be impacted by the global Covid-19 pandemic, although the impact was much reduced compared to the prior year. As the pandemic is not anticipated to impact the ultimate claim frequency or severity for First Title, the risk profile of First Title has not been significantly affected, although First Title will continue to monitor economic developments as recovery progresses to assess whether this continues to be the case. First Title uses the standard formula to quantify the risk inherent in its business and the SCR for First Title for the year ended 31 December 2021 across each of the risk modules is set out at E.2 below.

Under the standard formula, title insurance is classified as miscellaneous financial loss business which attracts high premium and reserve rates when calculating the SCR compared to other lines of direct insurance business. Similarly, the non-proportional reinsurance class of business also attracts high premium and reserve rates. The board consider that the resultant SCR is therefore appropriately prudent when considering the nature of title insurance and the coverage provided to policyholders, such that use of the standard formula is still considered to be appropriate.

First Title's most material risk is underwriting risk, followed by market risk, the combination of which account for the majority of First Title's SCR as shown at E.2 below. These and other categories of risk are considered below.

C.1 Underwriting risk

Underwriting risk is the risk to First Title of an adverse change in the value of insurance liabilities, which could arise from a number of factors including an inadequate assessment or understanding of the risk, incorrect pricing or incorrect reserving assumptions due to a miscalculation of the size or frequency of future claims.

Title insurance is a very specialist line of business. Sums insured are often high and the risks covered are known and existing risks. To manage and mitigate this risk, First Title's senior underwriters are highly trained, experienced property professionals. First Title also benefits from the experience of its reinsurance company, FATIC, which has over 125 years' experience in writing title insurance and paying title insurance claims.

To further manage and mitigate risk in this area, First Title has in place the following committees that meet regularly to assist the board in its responsibilities to maintain effective systems, strategies and controls:

- Underwriting committee: Oversees the underwriting of risk, including oversight of development and adherence to underwriting limits and guidelines, reviews significant changes in underwriting criteria, pricing, policy wording and risk coverages.
- Claims committee: Oversees the management and progress of higher value individual and classes of claims.
- **Reserving committee**: Oversees the appropriateness of the technical provisions (both gross and net) and ensures appropriate reserves are held to cover likely future claim payments.

Information is regularly shared between these committees as well as with the actuarial function.

The chief mitigation for underwriting risk is reinsurance to diminish the impact of large losses. First Title has extensive reinsurance arrangements in place. First Title's primary reinsurance for title insurance business is on a non-proportional treaty / risk attaching basis with FATIC. Ongoing liabilities for the previously underwritten England & Wales solicitors' professional indemnity insurance are covered under both quota share and stop loss treaties with third party reinsurers.

The table below sets out the sensitivity of First Title's profit after tax, net assets and solvency ratio for the reporting period to changes in claims costs as a result of underwriting risk. The assumptions show the effect of an increase or a decrease in net claim costs in the year at both a 10% and 20% level, on the basis that there is no change in future management actions, the year-end technical provisions or SCR. The effect on First Title's solvency ratio is not material.

A	Profit after tax	Net Assets	Solvency Ratio
Assumptions	£'000	£'000	%
Actual 2021 profit and net assets	2,303	29,525	226%
Increase in claims cost of 20%	2,208	29,430	226%
Increase in claims cost of 10%	2,255	29,477	226%
Decrease in claims cost of 10%	2,351	29,573	227%
Decrease in claims cost of 20%	2,398	29,620	227%

C.2 Market risk

Market risk for First Title encompasses the risk of adverse changes in the value of First Title's assets or liabilities as a result of changes in market variables such as interest rates, equity prices and exchange rates. Market risk includes currency risk, being the risk of a loss to First Title arising from changes in currency exchange rates. Market risk also includes concentration risk, which is the increased exposure to losses arising from a single event due to a lack of diversification of invested funds. These risks are managed by investment policies and guidelines designed to ensure

investments are made in accordance with the "prudent person principle" such that they are of sufficient security, quality, liquidity and diversity to meet future liabilities and to limit concentration risk exposure. First Title does not invest in derivative products, all investments held are traded on regulated financial markets and cash deposits are held with institutions with appropriate deposit credit ratings. First Title has developed its monitoring of the financial risks of climate change in relation to investments held by the company during the year, with portfolio performance against a number of environmental measures considered quarterly by the Board.

The table below sets out the sensitivity of First Title's profit after tax, net assets and solvency ratio for the reporting period to changes in the market value of investments at 31 December 2021 on the basis that there is no change in future management actions. As the market values of bond investments are generally less volatile than the market value of equity investments the assumptions are:

- Scenario 1: A decrease in the value of bond investments of 5% and of equity and collective investments of 10%;
- Scenario 2: A decrease in the value of bond investments of 5% and of equity and collective investments of 20%;
- Scenario 3: An increase in the value of bond investments of 5% and of equity and collective investments of 10%;
- Scenario 4: An increase in the value of bond investments of 5% and of equity and collective investments of 20%.

	Profit after tax	Net Assets	Solvency Ratio
Assumptions	£'000	£'000	%
Actual 2021 profit and net assets	2,303	29,525	226%
Scenario 1	537	27,760	219%
Scenario 2	(324)	26,899	218%
Scenario 3	4,069	31,292	232%
Scenario 4	4,930	32,153	232%

C.3 Credit and counterparty default risk

Credit and counterparty default risk is the risk of loss to, or of adverse change in the financial situation of, First Title, resulting from fluctuations in the credit standard of issuers of securities, counterparties and any debtors to which First Title is exposed. This risk also includes the risk that a counterparty defaults on payments due under the terms of arrangements in place. First Title's two main risks in this area, and mitigation thereof, are:

- the default of credit institutions holding First Title's cash deposits: this is mitigated by investment guidelines and policies that limit the amount held by any one institution and ensure each institution is of adequate financial standing; and
- the default of reinsurers: this is mitigated by ensuring that the reinsurers are of adequate financial standing and that amounts due are settled promptly in accordance with contractual terms.

Management information is provided to the board monthly and monitored on a regular basis.

C.4 Liquidity risk

Liquidity risk is the risk that First Title is unable to realise investments and other assets in order to settle its financial obligations when they fall due. First Title mitigates this risk through investment guidelines that are designed to ensure sufficiently liquid assets are always available to ensure any urgent need that arises can be met. It is noted that, as at 31 December 2021 cash and cash equivalents plus AA rated sovereign bond investments held cover 48% of the SCR. This mitigation is further supported by the reinsurance arrangements that are in place, especially in respect of large claims, which limit the obligations that have to be funded from First Title's investments and other assets. First Title does not recognise any expected profit included in future premiums and therefore the settlement of these amounts does not contribute to liquidity risk for First Title.

C.5 Operational risk

Operational risk is the risk to First Title of loss resulting from inadequate or failed internal processes, people and systems or from external events. Risks are mitigated through ensuring the existence of up-to-date documented policies and procedures for all key operational areas, staff training, regular performance reviews, internal audit and other independent reviews, such as ISO certification audits.

C.6 Other material risks

In addition to the risk categories above, First Title also monitors, manages and controls;

- conduct risk, the risk that the behaviour of First Title, either collectively or by individuals, will result in poor outcomes for customers or the market;
- group risk, the risk that First Title may be adversely affected by its relationships with other entities within the same group or by risks that may affect the group as a whole;

- reputational risk, the risk to First Title through deterioration of its reputation or standing due to negative perception of First Title, its group or associated companies, among customers, the market and its shareholders; and
- strategic risk, the risk to current and prospective earnings or capital for First Title arising from adverse business decisions, a failure to identify key opportunities, improper implementation of decisions or lack of responsiveness to industry changes.

C.7 Any other information

First Title is fully aware of the potential risks to the business and believes it has the appropriate controls in place to mitigate them. In addition, the risk management framework is used to identify these areas of risk and any potential areas of risk. These are also subjected to rigorous stress and scenario testing. Testing is carried out on a forward-looking basis, incorporating any future strategy and projected financial data. This data is then stressed to reflect a variety of potential adverse scenarios and business challenges that the business may face. Factors applied to the data are considered severe but potentially realistic. Testing completed has provided assurance to the board that First Title is well managed and sufficiently capitalised to be able to deal with significant events that may occur over the next five years based on the scenarios considered. The board does not consider there to be any reasonable foreseeable risk of non-compliance with First Title's MCR or SCR.

D. Valuation for solvency purposes

First Title's balance sheet as at 31 December 2021 is summarised below, detailing the values of assets and liabilities on both Solvency II and statutory accounting bases.

As at 31 December 2021	Solvency II value £'000	Statutory accounting value £'000
Total assets (excluding reinsurance recoveries on technical provisions)	42,418	42,476
Net technical provisions	(9,177)	(11,488)
Liabilities other than technical provisions	(1,862)	(1,463)
Total eligible own funds / net assets	31,379	29,525

The Solvency II balance sheet has been calculated in accordance with Directive 2009/138/EC of the European Parliament and of the Council (the Solvency II Directive), specifically Articles 75 to 86 of the Solvency II Directive text.

The statutory accounting balance sheet, has been calculated in accordance with UK accounting standards including FRS 102 ('The financial reporting standard applicable in the United Kingdom and the Republic of Ireland') and FRS 103 ('Insurance Contracts').

The approach and assumptions applied to the valuation of the balance sheet items have not changed during the year.

D.1 Assets

The following table analyses First Title's total assets (excluding reinsurance recoveries on technical provisions) as at 31 December 2021:

As at 31 December 2021	Solvency II value £'000	Statutory accounting value £'000
Property, plant and equipment	-	23
Deferred tax asset	-	36
Government bonds	2,253	1,565
Corporate bonds	20,315	20,770
Listed equities	3,002	3,002
Collective investment undertakings	7,631	7,632
Debtors	4,071	4,303
Cash and cash equivalents	5,146	5,145
Total assets (excluding reinsurance recoveries on technical provisions)	42,418	42,476

Property, plant and equipment

Property, plant and equipment amount relate to leasehold improvements, which under Solvency II are valued at £nil. For statutory accounting, these are stated at the historic purchase cost less accumulated depreciation. Depreciation is calculated to write off the costs on a straight-line basis over the life of the asset, which for leasehold improvements is the length of the lease.

Government and corporate bonds

Both government bonds and corporate bonds are held at fair value, being at quoted market price in active markets for identical assets for both Solvency II and statutory accounts.

For Solvency II, accrued interest on the bond investments held at 31 December 2021 is included within the value of the bond investments held, but for statutory accounts the accrued interest is included within debtors.

Equity investments

Equity investments are held at fair value, being at quoted market price in active markets for identical assets. The equity investments are valued on the same basis for Solvency II and statutory accounts.

Debtors

Debtors represent amounts due to First Title less any provisions made for irrecoverable balances, the amount of such provisions being immaterial at the year-end.

As noted above, for statutory accounts, interest due to First Title on the bond investments held is included in debtors whereas, for Solvency II, it is included in the value of government and corporate bonds.

Cash and cash equivalents

Cash and cash equivalents includes cash in hand, deposits held at call with banks and other short-term highly liquid investments with original maturities of three months or less. For Solvency II, Euro denominated amounts are translated into the reporting currency as at the rate advised by the Prudential Regulation Authority, which was slightly different to the rate used for the statutory accounts resulting in an immaterial difference in the table above.

D.2 Technical provisions

The net technical provisions represent the current expected cost of insurance liabilities as at 31 December 2021.

As at 31 December 2021	Solvency II value £'000	Statutory accounting value £'000
Technical provisions		
Gross insurance technical provisions	9,647	15,206
Reinsurers' share of technical provisions	(1,661)	(3,718)
Risk margin	1,191	
Net technical provisions	9,177	11,488

For Solvency II, the net technical provisions comprise the gross best estimate technical provisions less the reinsurers' share of those technical provisions plus a risk margin. These are apportioned across the classes of business identified by Solvency II as follows:

		2021 Solvency I	I value	
	General liability insurance	Miscellaneous financial loss	Non- proportional reinsurance	Total
	£'000	£'000	£'000	£'000
Gross best estimate technical provisions	430	9,142	75	9,647
Reinsurers' share of technical provisions	(322)	(1,323)	(16)	(1,661)
Best estimate liabilities net of reinsurance	108	7,819	59	7,986
Risk margin	8	1,173	10	1,191
Net technical provisions	116	8,992	69	9,177

The gross best estimate technical provisions and reinsurers' share of technical provisions represent the discounted cash flows of the undiscounted claims provisions as calculated by the actuarial function and reviewed by the board and executive team. Standard actuarial techniques such as the basic chain ladder, the expected loss ratio and the Bornhuetter-Ferguson methods were used to model the undiscounted claims provisions. The key assumptions used in the calculation of the provisions, which are unchanged from the prior year, were the loss development factors (derived from historical data and expert judgement), consideration of events not in data and estimation of costs associated with the run-off of policies in force at the balance sheet date. First Title does not recognise any expected profit included in future premiums and does not hold an unearned premium reserve.

As noted above, title insurance, classified as miscellaneous financial loss business, is a no-fault insurance policy that can protect from a wide range of title risks associated with buying and owning a property. Risks in relation to this line of business are generally known at the point the policy is issued and are not materially affected by subsequent environmental events for example. Uncertainty is therefore primarily due to whether or not the known title risk results in a claim and if so the quantum of that claim. Title insurance claim liabilities have tended to be long-tailed, meaning that it often takes several years for all the claims arising from an underwriting year to be notified and for them then to be settled and paid. Therefore, many years of historical experience are needed to provide a sound basis for the projection of future claims development.

The technical provisions in relation to general liability insurance relate to England & Wales solicitors' professional indemnity insurance, which the board of First Title decided to cease writing with effect from 1 October 2015. This line of business is therefore in run-off, and uncertainty in relation to technical provisions will continue to reduce in the year ahead as known claims are resolved.

The technical provisions in relation to non-proportional reinsurance relate to the reinsurance cover provided to First European. The underlying risks insured by First European are wholly title insurance risks and therefore are recorded locally as miscellaneous financial loss business, as above.

First Title's chief mitigation for underwriting risk is reinsurance to guard against large losses. The main reinsurance for the miscellaneous financial loss and non-proportional reinsurance lines of business is with FATIC, a subsidiary of FAFC, on a non-proportional treaty / risk-attaching basis.

For the general liability insurance line of business it is with Greenlight Reinsurance (Ireland) Limited or Greenlight Reinsurance Ireland, DAC on both a quota share and stop loss basis.

The required risk margin has been calculated in accordance with risk margin methodology 3 as per guideline 62 within the European Insurance and Occupational Pensions Authority "Guidelines on the valuation of technical provisions". The risk margin is calculated as the amount of capital needed to support the solvency capital ratio over the lifetime of the business.

First Title has not used any simplifications in the calculation of its technical provisions.

First Title does not apply the matching adjustment referred to in Article 77b of the Solvency II Directive.

First Title does not use the volatility adjustment referred to in Article 77d of the Solvency II Directive.

First Title does not apply the risk-free interest rate-term structure referred to in Article 308c of the Solvency II Directive.

First Title does not apply the transitional deduction referred to in Article 308d of the Solvency II Directive.

For statutory accounts, the net technical provisions are calculated in accordance with UK accounting standards and comprise the gross insurance technical provisions less the reinsurers' share of those technical provisions. These are apportioned across the classes of business as follows:

		2021 Statutory Acco	ounts value	
	General liability insurance	Miscellaneous financial loss	Non- proportional reinsurance	Total
	£'000	£'000	£'000	£'000
Gross insurance technical provisions	489	14,627	90	15,206
Reinsurers' share of technical provisions	(367)	(3,322)	(29)	(3,718)
Insurance liabilities net of reinsurance	122	11,305	61	11,488

Gross insurance technical provisions are held at the year-end for the estimated cost of claims incurred but not settled at the balance sheet date, including the cost of claims incurred but not yet reported (IBNR) to First Title. The estimated cost of claims includes expenses to be incurred in settling claims and a deduction for the expected value of salvage and other recoveries. First Title takes all reasonable steps to ensure that it has appropriate information regarding its claims exposures, and the IBNR provision is based upon the historical experience of First Title as well as consideration of sums insured and other factors as appropriate. However, given the uncertainty in establishing claims provisions, it is likely that the final outcome will prove to be different from the original liability established. The estimation of IBNR is generally subject to a greater degree of uncertainty than the estimation of the cost of settling claims already notified to First Title, where more information about the claim event is available. Claims IBNR may often not be apparent to First Title until many years after the claim event has arisen.

Where possible, First Title adopts multiple techniques to estimate the required level of these gross insurance technical provisions. This assists in giving greater understanding of the trends inherent in the data being projected. The projections given by the various methodologies also assist in setting the range of possible outcomes. The most appropriate estimation technique is selected taking into account the characteristics of the business class and the extent of the development of each year of claim.

Gross insurance technical provisions are calculated at present value, are not discounted and exclude reinsurance recoveries. A separate estimate is made of the amounts that will be recoverable from reinsurers based on these gross insurance technical provisions.

D.3 Other liabilities

As at 31 December 2021	Solvency II value £'000	Statutory accounting value £'000		
Liabilities (excluding technical provisions)				
Deferred tax liabilities	399	-		
Taxation and social security	349	349		
Insurance & intermediaries payable	250	250		
Amounts owed to other group companies	864	864		
Total Liabilities (excluding technical provisions)	1,862	1,463		

Deferred tax liability

The deferred tax liability arises primarily as a result of the best estimate technical provisions included for Solvency II being lower in value than the technical provisions recognised in the statutory accounts.

Other liabilities

These represent amounts payable relating to tax arising on business written and profits earned, insurance liabilities payable, amounts owed to reinsurers and amounts owed to other companies within the group for services performed for First Title. These are all valued on the same basis for both Solvency II and statutory accounts as their amortised historical cost is not materially different to their fair value.

D.4 Alternative method for valuation

First Title does not use an alternative method for valuation.

D.5 Any other information

There is no other material information regarding the valuation of assets or liabilities for solvency purposes.

E. Capital management

The standard formula has been adopted for calculation of the capital position in accordance with the Solvency II Directive and the board considers that there was more than sufficient solvency capital for the business throughout the reporting period. The board maintains adequate eligible funds in excess of the SCR to meet its business objectives. First Title's business objectives are set quantitatively and qualitatively by the board annually on a forward-looking five-year basis. The five year plan is tested using plausible scenarios and circumstances, identifying potential business stresses and so ensuring that adequate eligible funds in excess of the SCR are maintained.

Current eligible own funds, SCR and risks to the business are monitored by the executive team on a monthly basis and by the board quarterly, to identify any material variances that may necessitate a review of that five year plan.

E.1 Own funds

Set out below is a table showing a reconciliation between the excess of assets over liabilities and equity shown in First Title's statutory accounts compared to total eligible own funds shown in the Solvency II balance sheet, all as at 31 December 2021.

	As at 31 December 2021 £'000
Excess of assets over liabilities and equity within the statutory accounts	27,048
Leasehold improvements valued at nil for Solvency II	(23)
Decrease in value of net technical provisions for Solvency II	2,312
Change in deferred tax reflecting Solvency II adjustments	(435)
Other small valuation differences	-
Excess of assets over liabilities and equity on a Solvency II basis	28,902
Tier 1 share capital	2,477
Total Solvency II eligible own funds	31,379

Own funds as at 31 December 2021, and throughout the year, were comprised solely of tier 1 unrestricted amounts classified as basic own funds. Share capital relates wholly to ordinary paid up share capital. There is therefore no difference between own funds and basic own funds and these were as follows over the reporting period:

	As at 31 December 2021	As at 31 December 2020
	£'000	£'000
Ordinary share capital	2,477	2,477
Reconciliation reserve	28,902	25,568
Total eligible own funds for Solvency II	31,379	28,045

The reconciliation reserve is dependent upon both underwriting performance and investment performance. With regard to underwriting performance, volatility is managed through underwriting risk mitigation as set out in C.1 above, including extensive reinsurance arrangements. Investment performance volatility is managed through investment policies and guidelines, as more fully set out in C.2 above.

First Title did not pay a dividend during 2021 (2020: £1,492,000). First Title has no plans to raise additional finance or issue new shares in the short or medium term.

E.2 Solvency capital requirement and minimum capital requirement

The SCR for First Title and the change to the SCR over the reporting period are detailed as follows:

	As at 31 December 2021 £'000	As at 31 December 2020 £'000
Underwriting risk	10,123	7,872
Market risk	6,775	5,492
Counterparty default risk	618	762
Diversification benefit	(3,680)	(3,062)
Basic solvency capital requirement	13,836	11,064
Operational risk	429	514
Loss-absorbing capacity of deferred taxes	(399)	(159)
Solvency capital requirement	13,866	11,419

The MCR is calculated as a percentage of the technical provisions at the balance sheet date net of reinsurance recoveries and the net premiums over the previous 12 month period. It can be no more than 45% of the SCR and no less than the higher of 25% of the SCR and \notin 3.7m for First Title. The own funds and capital requirements over the reporting period are detailed as follows:

	As at 31 December 2021 £'000	As at 31 December 2020 £'000
Eligible own funds to cover the SCR and MCR	31,379	28,045
SCR MCR	13,866	<u> </u>
	-, -,	
Ratio of eligible own funds to SCR Ratio of eligible own funds to MCR	226% 905%	246% 840%

First Title applies simplification method 3 as per TP.5.32 of the technical specifications for calculation of the Risk Margin. First Title does not use undertaking specific parameters in the calculation of the SCR.

The material movements in capital requirements in the year 31 December 2021 are detailed below.

Underwriting risk

The increase in the underwriting risk element of the SCR reflects an increase in net premiums earned during the year.

Market risk

The increase in market risk is primarily due to the increase in the value of investments held, particularly equity investments.

Counterparty default risk

The decrease in counterparty default risk is as a result of the decrease in the reinsurers' share of technical provisions.

E.3 Use of the duration-based equity risk sub-module in the calculation of the solvency capital requirement

First Title does not use the duration-based equity risk sub-module in the calculation of the SCR.

E.4 Differences between the standard formula and any internal model used

First Title does not use an internal model.

E.5 Non-compliance with the minimum capital requirement and non-compliance with the solvency capital requirement

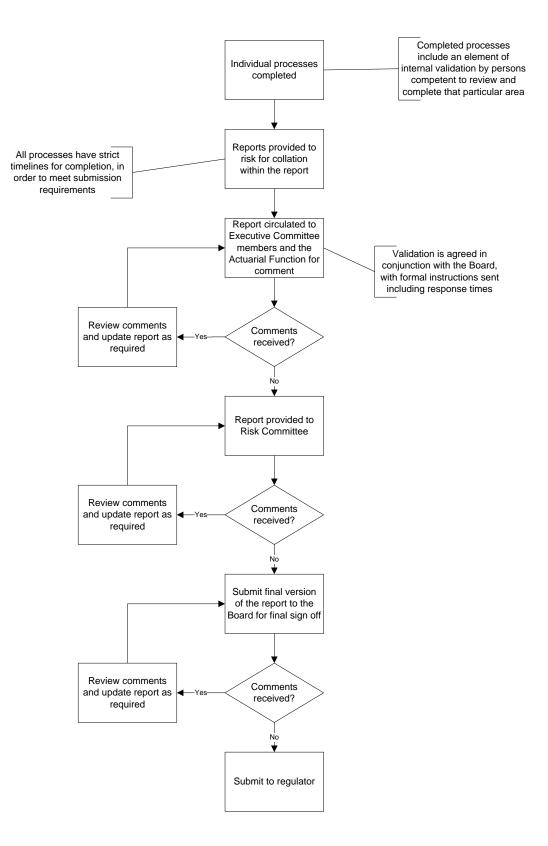
First Title evaluated its capital requirement both in relation to that required as per the standard formula and as per that indicated as a result of the ORSA, including stress and scenario testing. As a result of these measures, First Title has maintained sufficient capital to adhere to both the SCR and MCR requirements as well as maintaining an additional margin of capital to ensure compliance is continued in the event of a deterioration in claims, assets or business profitability.

E.6 Any other information

First Title can confirm that:

- there are no restrictions on the transferability of own funds within the insurer;
- that no transitional provisions are being used for calculating own funds; and
- the SCR is not subject to supervisory assessment.

Appendix A - High level process flow for the ORSA



Glossary

Basic Own Funds	Eligible own funds that generally consist of balance sheet amounts but which exclude ancillary own funds which require regulatory approval.
Best Estimate	The expected present value of future cash flows for an insurer's insurance obligations, calculated using best estimate assumptions projected over the insurance contracts' run-off period.
EIOPA	European Insurance and Occupational Pensions Authority
Eligible Own Funds	Capital available to cover the SCR and MCR, calculated on a Solvency II basis. This can include the excess
Eligible Own Funds	of assets over liabilities on the balance sheet and subordinated liabilities.
FAFC	First American Financial Corporation, the ultimate parent company of First Title, based in the USA
FATIC	First American Title Insurance Company, a subsidiary of FAFC and the main provider of reinsurance to First
	Title
FCA	Financial Conduct Authority
FAFIH	FAF International Holdings GmbH, the immediate parent company of First Title, based in Switzerland
First Title	First Title Insurance plc, a UK regulated insurer providing title insurance to the UK and European markets
IBNR	Incurred but not yet reported; reserves that are established for claim events that have materialised, but have
	not as yet been reported to the insurer.
Net Technical Provisions	Technical provisions calculated net of reinsurance.
NYSE	New York Stock Exchange
MCR	Minimum capital requirement: the minimum amount of capital that an insurer needs to hold to cover its risks under the Solvency II framework, failing which it is likely that the regulator will withdraw the insurer's authorisation.
ORSA	Own risk and solvency assessment, an internal process undertaken by insurers and reinsurers to assess their overall solvency needs taking into account their specific risk profile and to identify, assess, monitor, manage and report the short and long term risks faced
PRA	Prudential Regulation Authority
Risk Margin	The amount an insurance company would require, over and above the best estimate liabilities, to take over and meet the whole portfolio of insurance obligations.
SCR	Solvency capital requirement: the amount of capital the regulator requires an insurer to hold to meet the requirements of the Solvency II regulatory framework. The calculation of the SCR is designed to ensure that all quantifiable risks are taken into account with the amount established covering existing business as well as new business expected over the course of a twelve month period.
Solvency II	A European Union Directive setting out a single set of prudential and supervisory requirements for almost all European insurance and reinsurance companies. Solvency II came into force in January 2016.
Standard Formula	The methodology used by a firm to calculate its SCR as prescribed by the EIOPA. Alternatively firms may use an internal model.
Subordinated Liabilities	Loans or security that ranks below other loans and securities, when assessing claims on an insurer's assets or earnings.
Technical Provisions	The aggregate of the best estimate liabilities plus the risk margin, representing the amount an insurance company would require to take over and meet the whole portfolio of insurance obligations.

Financial Data

First Title Insurance plc

Solvency and Financial Condition Report

Disclosures

31 December 2021

(Monetary amounts in GBP thousands)

General information

Undertaking name	First Title Insurance plc
Undertaking identification code	2138002885FVMP3RTW12
Type of code of undertaking	LEI
Type of undertaking	Non-life undertakings
Country of authorisation	GB
Language of reporting	en
Reporting reference date	31 December 2021
Currency used for reporting	GBP
Accounting standards	Local GAAP
Method of Calculation of the SCR	Standard formula
Matching adjustment	No use of matching adjustment
Volatility adjustment	No use of volatility adjustment
Transitional measure on the risk-free interest rate	No use of transitional measure on the risk-free interest rate
Transitional measure on technical provisions	No use of transitional measure on technical provisions

List of reported templates

- S.02.01.02 Balance sheet
- S.05.01.02 Premiums, claims and expenses by line of business
- S.05.02.01 Premiums, claims and expenses by country
- S.17.01.02 Non-Life Technical Provisions
- S.19.01.21 Non-Life insurance claims
- S.23.01.01 Own Funds
- S.25.01.21 Solvency Capital Requirement for undertakings on Standard Formula
- S.28.01.01 Minimum Capital Requirement Only life or only non-life insurance or reinsurance activity

S.02.01.02 Balance sheet

		Solvency II value
	Assets	C0010
R0030	Intangible assets	
R0040	Deferred tax assets	
R0050	Pension benefit surplus	
R0060	Property, plant & equipment held for own use	0
R0070	Investments (other than assets held for index-linked and unit-linked contracts)	33,201
R0080	Property (other than for own use)	0
R0090	Holdings in related undertakings, including participations	0
R0100	Equities	3,002
R0110	Equities - listed	3,002
R0120	Equities - unlisted	
R0130	Bonds	22,568
R0140	Government Bonds	2,253
R0150	Corporate Bonds	20,315
R0160	Structured notes	0
R0170	Collateralised securities	0
R0180	Collective Investments Undertakings	7,631
R0190	Derivatives	
R0200	Deposits other than cash equivalents	0
R0210	Other investments	0
R0220	Assets held for index-linked and unit-linked contracts	
R0230	Loans and mortgages	0
R0240	Loans on policies	0
R0250	Loans and mortgages to individuals	
R0260	Other loans and mortgages	
R0270	Reinsurance recoverables from:	1,662
R0280	Non-life and health similar to non-life	1,662
R0290	Non-life excluding health	1,662
R0300	Health similar to non-life	0
R0310	Life and health similar to life, excluding index-linked and unit-linked	0
R0320	Health similar to life	
R0330	Life excluding health and index-linked and unit-linked	
R0340	Life index-linked and unit-linked	
R0350	Deposits to cedants	0
R0360	Insurance and intermediaries receivables	1,291
R0370	Reinsurance receivables	2,764
R0380	Receivables (trade, not insurance)	16
R0390	Own shares (held directly)	
R0400	Amounts due in respect of own fund items or initial fund called up but not yet paid in	0
R0410	Cash and cash equivalents	5,146
R0420	Any other assets, not elsewhere shown	
R0500	Total assets	44,079

S.02.01.02 Balance sheet

		Solvency II value
	Liabilities	C0010
R0510	Technical provisions - non-life	10,838
R0520	Technical provisions - non-life (excluding health)	10,838
R0530	TP calculated as a whole	0
R0540	Best Estimate	9,647
R0550	Risk margin	1,191
R0560	Technical provisions - health (similar to non-life)	0
R0570	TP calculated as a whole	0
R0580	Best Estimate	0
R0590	Risk margin	0
R0600	Technical provisions - life (excluding index-linked and unit-linked)	0
R0610	Technical provisions - health (similar to life)	0
R0620	TP calculated as a whole	
R0630	Best Estimate	
R0640	Risk margin	
R0650	Technical provisions - life (excluding health and index-linked and unit-linked)	0
R0660	TP calculated as a whole	
R0670	Best Estimate	
R0680	Risk margin	
R0690	Technical provisions - index-linked and unit-linked	0
R0700	TP calculated as a whole	
R0710	Best Estimate	
R0720	Risk margin	
R0740	Contingent liabilities	
R0750	Provisions other than technical provisions	349
R0760	Pension benefit obligations	
R0770	Deposits from reinsurers	
R0780	Deferred tax liabilities	399
R0790	Derivatives	
R0800	Debts owed to credit institutions	
R0810	Financial liabilities other than debts owed to credit institutions	
R0820	Insurance & intermediaries payables	225
R0830	Reinsurance payables	25
R0840	Payables (trade, not insurance)	
R0850	Subordinated liabilities	0
R0860	Subordinated liabilities not in BOF	
R0870	Subordinated liabilities in BOF	0
R0880	Any other liabilities, not elsewhere shown	864
R0900	Total liabilities	12,700
R1000	Excess of assets over liabilities	31,379

S.05.01.02

Premiums, claims and expenses by line of business

Non-life

	Line of Business for: non-life insurance and reinsurance obligations (direct business and accepted proportional reinsurance)										Line of business for: accepted non-proportional reinsurance						
	Medical expense insurance	Income protection insurance	Workers' compensation insurance	Motor vehicle liability insurance	Other motor insurance	Marine, aviation and transport insurance	Fire and other damage to property insurance	General liability insurance	Credit and suretyship insurance	Legal expenses insurance	Assistance	Misc. financial loss	Health	Casualty	Marine, aviation and transport	Property	Total
	C0010	C0020	C0030	C0040	C0050	C0060	C0070	C0080	C0090	C0100	C0110	C0120	C0130	C0140	C0150	C0160	C0200
Premiums written																	
R0110 Gross - Direct Business												12,814					12,814
R0120 Gross - Proportional reinsurance accepted																	0
R0130 Gross - Non-proportional reinsurance accepted																460	460
R0140 Reinsurers' share												529				14	543
R0200 Net								0				12,285				446	12,731
Premiums earned																	
R0210 Gross - Direct Business												12,814					12,814
R0220 Gross - Proportional reinsurance accepted																	0
R0230 Gross - Non-proportional reinsurance accepted																460	460
R0240 Reinsurers' share												529				14	543
R0300 Net								0				12,285				446	12,731
Claims incurred																	
R0310 Gross - Direct Business								-1,582				1,097					-485
R0320 Gross - Proportional reinsurance accepted																	0
R0330 Gross - Non-proportional reinsurance accepted																59	59
R0340 Reinsurers' share								-1,186				161				13	-1,013
R0400 Net								-395				936				47	587
Changes in other technical provisions																	
R0410 Gross - Direct Business																	0
R0420 Gross - Proportional reinsurance accepted																	0
R0430 Gross - Non-proportional reinsurance accepted																	0
R0440 Reinsurers' share																	0
R0500 Net								0				0				0	0
R0550 Expenses incurred								-20				4,774				199	4,953
R1200 Other expenses	L	1	1	1	1	1	1		1	1	1	.,		1			5,615
R1300 Total expenses																ŀ	10,568

S.05.02.01 Premiums, claims and expenses by country

Non-life

		C0010	C0020	C0030	C0040	C0050	C0060	C0070
		Home Country	Top 5 countries (by r	amount of gross p on-life obligations		Top 5 countries (premiums wri oblig	Total Top 5 and home country	
R0010			мт	TR				nome country
		C0080	C0090	C0100	C0110	C0120	C0130	C0140
	Premiums written							
R0110	Gross - Direct Business	12,814						12,814
R0120	Gross - Proportional reinsurance accepted							0
R0130	Gross - Non-proportional reinsurance accepted		460					460
R0140	Reinsurers' share	529	14					543
R0200	Net	12,285	446	0				12,731
	Premiums earned						·	
R0210	Gross - Direct Business	12,814						12,814
R0220	Gross - Proportional reinsurance accepted							0
R0230	Gross - Non-proportional reinsurance accepted		460					460
R0240	Reinsurers' share	529	14					543
R0300	Net	12,285	446	0				12,731
	Claims incurred						·	
R0310	Gross - Direct Business	-485						-485
R0320	Gross - Proportional reinsurance accepted							0
R0330	Gross - Non-proportional reinsurance accepted		59					59
R0340	Reinsurers' share	-1,022	13	-3				-1,013
R0400	Net	537	47	3				587
	Changes in other technical provisions		· · · · · ·			- -	·	
R0410	Gross - Direct Business							0
R0420	Gross - Proportional reinsurance accepted							0
R0430	Gross - Non-proportional reinsurance accepted							0
R0440	Reinsurers' share							0
R0500	Net	0	0	0				0
R0550	Expenses incurred	4,749	199	5				4,953
R1200	Other expenses	_						5,615
R1300	Total expenses							10,568

S.17.01.02 Non-Life Technical Provisions

						Direct busi	ness and accept	ed proportional re	einsurance					Accepted non-proportional reinsurance				
		Medical expense insurance	Income protection insurance	Workers' compensation insurance	Motor vehicle liability insurance	Other motor insurance	Marine, aviation and transport insurance	Fire and other damage to property insurance	General liability insurance	Credit and suretyship insurance	Legal expenses insurance	Assistance	Miscellaneous financial loss	Non- proportional health reinsurance	Non- proportional casualty reinsurance	Non- proportional marine, aviation and transport reinsurance	Non- proportional property reinsurance	Total Non-Life obligation
		C0020	C0030	C0040	C0050	C0060	C0070	C0080	C0090	C0100	C0110	C0120	C0130	C0140	C0150	C0160	C0170	C0180
R0010	Technical provisions calculated as a whole								0				0				0	0
R0050 t	Total Recoverables from reinsurance/SPV and Finite Re after the adjustment for expected losses due to counterparty default associated to TP calculated as a whole																	0
	Technical provisions calculated as a sum of BE and RM																	
I	Best estimate																	
R0060	Premium provisions Gross		1	1	1	1	1		0				0	1			0	0
R0140	Gross Total recoverable from reinsurance/SPV and Finite Re after the adjustment for expected losses due to counterparty default								0				0				0	0
R0150	Net Best Estimate of Premium Provisions								0				0				0	0
	Claims provisions																	
R0160	Gross								431				9,142				75	9,647
	Total recoverable from reinsurance/SPV and																	
R0240	Finite Re after the adjustment for expected losses due to counterparty default								322				1,323				16	1,662
R0250	Net Best Estimate of Claims Provisions								108				7,819				59	7,986
P0260	Total best estimate - gross								431				9,142				75	
	Total best estimate - gross								108				7,819				59	
			1	1	1	1	1											
R0280	Risk margin								8				1,173				10	1,191
	Amount of the transitional on Technical Provisions																	
R0290	Fechnical Provisions calculated as a whole																	0
	Best estimate																	0
R0310	Risk margin																	0
R0320	Technical provisions - total								439				10,315				84	10,838
R0330	Recoverable from reinsurance contract/SPV and Finite Re after the adjustment for expected losses due to counterparty default - total								322				1,323				16	1,662
	Technical provisions minus recoverables from reinsurance/SPV and Finite Re - total								117				8,992				68	9,177

S.19.01.21 Non-Life insurance claims

Total Non-life business

7	n	\cap	2	\cap	
L	υ	U	Z	υ	

Accident year / underwriting year Underwriting Year

ſ	Gross Claims	Paid (non-cur	nulative)											
	(absolute am	iount)												
		C0010	C0020	C0030	C0040	C0050	C0060	C0070	C0080	C0090	C0100	C0110	C0170	C0180
	Year					Developm	ient year						In Current	Sum of years
		0	1	2	3	4	5	6	7	8	9	10 & +	year	(cumulative)
R0100	Prior											193	193	193
R0160	2012	11	289	555	719	420	154	142	6	2	11		11	2,307
R0170	2013	14	654	883	589	2,421	1,294	96	11	8			8	5,969
0180	2014	76	1,193	1,873	3,421	1,840	702	1,387	5,970				5,970	16,463
0190	2015	38	80	191	603	505	97	53					53	1,567
0200	2016	63	176	236	319	65	66						66	924
0210	2017	31	105	109	129	117							117	492
0220	2018	4	63	120	24								24	211
0230	2019	5	64	44									44	113
0240	2020	10	64										64	74
0250	2021	29											29	29
R0260												Total	6,579	28,342

	Gross Undisc	ounted Best E	stimate Claim	ns Provisions									
	(absolute am	ount)											
													C0360
		C0200	C0210	C0220	C0230	C0240	C0250	C0260	C0270	C0280	C0290	C0300	Year end
	Year					Developm	nent year						(discounted
		0	1	2	3	4	5	6	7	8	9	10 & +	data)
R0100	Prior											1,477	1,456
R0160	2012	0	0	0	0	1,396	1,285	847	847	699	420		410
R0170	2013	0	0	0	2,821	2,240	1,214	1,149	945	856			835
R0180	2014	0	0	4,145	6,111	9,253	8,294	6,425	609				593
R0190	2015	0	1,147	1,245	852	835	731	404					390
R0200	2016	1,254	1,066	918	1,067	988	530						511
R0210	2017	1,544	1,446	1,372	1,309	863							832
R0220	2018	1,703	1,643	1,609	1,304								1,257
R0230	2019	1,405	1,381	1,098									1,053
R0240	2020	1,084	1,015										970
R0250	2021	1,403											1,340
R0260												Total	9,647

5.23.01.01 Own Funds

Basic own funds before deduction for participations in other financial sector as foreseen in article 68 of Delegated Regulation 2015/35

- R0010 Ordinary share capital (gross of own shares)
- R0030 Share premium account related to ordinary share capital
- R0040 Initial funds, members' contributions or the equivalent basic own-fund item for mutual and mutual-type undertakings
- R0050 Subordinated mutual member accounts
- R0070 Surplus funds
- R0090 Preference shares
- R0110 Share premium account related to preference shares
- R0130 Reconciliation reserve
- R0140 Subordinated liabilities
- R0160 An amount equal to the value of net deferred tax assets
- R0180 Other own fund items approved by the supervisory authority as basic own funds not specified above

R0220 Own funds from the financial statements that should not be represented by the reconciliation reserve and do not meet the criteria to be classified as Solvency II own funds

- R0230 Deductions for participations in financial and credit institutions
- R0290 Total basic own funds after deductions

Ancillary own funds

- R0300 Unpaid and uncalled ordinary share capital callable on demand
- R0310 Unpaid and uncalled initial funds, members' contributions or the equivalent basic own fund item for mutual and mutual type undertakings, callable on demand
- R0320 Unpaid and uncalled preference shares callable on demand
- R0330 A legally binding commitment to subscribe and pay for subordinated liabilities on demand
- R0340 Letters of credit and guarantees under Article 96(2) of the Directive 2009/138/EC
- R0350 Letters of credit and guarantees other than under Article 96(2) of the Directive 2009/138/EC
- R0360 Supplementary members calls under first subparagraph of Article 96(3) of the Directive 2009/138/EC
- R0370 Supplementary members calls other than under first subparagraph of Article 96(3) of the Directive 2009/138/EC
- R0390 Other ancillary own funds
- R0400 Total ancillary own funds

Available and eligible own funds

- R0500 Total available own funds to meet the SCR
- R0510 Total available own funds to meet the MCR
- R0540 Total eligible own funds to meet the SCR
- R0550 Total eligible own funds to meet the MCR

R0580 SCR

- R0600 MCR
- R0620 Ratio of Eligible own funds to SCR
- R0640 Ratio of Eligible own funds to MCR

Reconcilliation reserve

- R0700 Excess of assets over liabilities
- R0710 Own shares (held directly and indirectly)
- R0720 Foreseeable dividends, distributions and charges
- R0730 Other basic own fund items
- R0740 Adjustment for restricted own fund items in respect of matching adjustment portfolios and ring fenced funds
- R0760 Reconciliation reserve


Expected profits

- R0770 Expected profits included in future premiums (EPIFP) Life business
- R0780 Expected profits included in future premiums (EPIFP) Non- life business
- R0790 Total Expected profits included in future premiums (EPIFP)

Total	Tier 1 unrestricted	Tier 1 restricted	Tier 2	Tier 3
C0010	C0020	C0030	C0040	C0050
2,477	2,477		0	
0	0		0	
0	0		0	
0		0	0	0
0	0			
0		0	0	0
0		0	0	0
28,903	28,903			
0		0	0	0
0				0
0	0	0	0	0
0				
0				
31,379	31,379	0	0	0



31,379	31,379	0	0	0
31,379	31,379	0	0	
31,379	31,379	0	0	0
31,379	31,379	0	0	







S.25.01.21 Solvency Capital Requirement - for undertakings on Standard Formula

2020 Contreparty default risk 0 0030 Life underwriting risk 0 0040 Health underwriting risk 0 0040 Health underwriting risk 0 0040 Diversification 3,681 0070 Intangible asset risk 0 0100 Basic Solvency Capital Requirement 3,833 01130 Operational risk 0 0140 Loss-absorbing capacity of technical provisions 0 0150 Loss-absorbing capacity of deferred taxes -3,961 0160 Capital requirement sculding capital add-on 3,866 0160 Capital acquirement sculding capital add-on 3,866 0160 Capital acquirement sculding capital add-on 13,866 0160 Capital requirement sculding capital add-on 13,866 0160 Capital acquirement sculding capital add-on 13,866 0160 Capital requirement sculding capital Requirements for remaining part 0 0161 Capital requirement score capital Requirements for remaining part 0 0161 Capital requirement score capital Requirements for remaining part 0 -4.96					
0010 Market risk 6,775 0020 Counterparty default risk 618 0030 Life underwriting risk 0 0040 Health underwriting risk 0 0050 Non-life underwriting risk 0 0060 Uversification -3,681 0100 Basic Solvency Capital Requirement -3,681 0110 Basic Solvency Capital Requirement -3,681 0120 Operational risk 0 0130 Operational risk -0 0140 Loss-absorbing capacity of technical provisions -399 0150 Loss-absorbing capacity of deferred taxes -33,865 0140 Capital addo-ons already set -33,866 0150 Capital addo-ins already set -33,866 0150 Capital addo-ins already set -33,866 0140 Capital addo-ins already set -33,866 0150 Capital addo-ins alrequirement for duration-based equity risk			· · ·	USP	Simplifications
0002 Counterparty default risk 618 001 0 001 10 0010 Health underwriting risk 0010 Health underwriting risk 0010 Diversification 0100 Basic Solvency Capital Requirement 0100 Basic Solvency Capital Requirement 0110 Operational risk 0110 Operational risk 0110 Operational risk 0110 Solvency Capital Requirement control annuty 0110 Diversification 0110 Depretional risk 0110 Capital requirement for business operated in accordance with Art. 4 of Directive 2003/41/EC 0110 Solvency Capital Requirement sculding capital add-on 0110 Capital add-ons already set 0110 Capital requirement for duration -based equity risk sub-module 01111 Other information on SCR 0110 Capital requirement for duration for NSLT health gross prevalue 0111 Operational Solvency Capital Requirements for ring finceed funds 0110 Capital add-ons already set 0 0110 Capital requirement for duration-based equity risk sub-modu			C0110	C0090	C0120
0030 Life underwriting risk 0040 Health underwriting risk 0050 Non-life underwriting risk 0060 Wersfifcation 0070 Intangible asset risk 0070 Intangible asset risk 0100 Basic Solvency Capital Requirement 0130 Operational risk 0140 Loss-absorbing capacity of technical provisions 0150 Loss-absorbing capacity of deferred taxes 0160 Capital requirement for business operated in accordance with Art. 4 of Directive 2003/41/EC 0170 Opter unformation on SCR 02010 Total amount of Notional Solvency Capital Requirements for ring fenced funds 0140 Total amount of Notional Solvency Capital Requirements for ring fenced funds 0140 Diversification of NSLT Realth ergors 0141 requirement for duration-based equity risk sub-module 0150 Capital requirement for duration-based equity risk sub-module 0141 Total amount of Notional Solvency Capital Requirements for ring fenced funds 0140 Total amount of Notional Solvency Capital Requirements for ring fenced funds 0140 Diversification effects due to RFF nSCR aggregation for anticle 304 0140	R0010	Market risk	6,775		
0044 Health underwriting risk 0 1 0050 Non-life underwriting risk 10,123 1 0060 Diversification -3,681 USP Key 0070 Intangible asset risk 0 -3,681 USP Key 00100 Basic Solvency Capital Requirement 13,835 9 None 01101 Operational risk 0 -1 Increase in the amount of anulty benefits 01010 Operational risk 00 -1 1 Increase in the amount of anulty benefits 01101 Operational risk 00 -1 -1 -2 Standard deviation for NSLT health gross premum risk -2	R0020	Counterparty default risk	618		
Non-life underwriting risk 10,123 Diversification -3,681 UVersification -3,681 UVP Key	R0030	Life underwriting risk	0		
0060 Diversification -3,661 USP Key 0070 Intangible asset risk 0 0 0100 Basic Solvency Capital Requirement 13,835 9 0130 Operational risk 0 429 0140 Loss-absorbing capacity of technical provisions 0 9 0150 Loss-absorbing capacity of deferred taxes -399 7 0160 Capital requirement for business operated in accordance with Art. 4 of Directive 2003/41/EC 0 3 -5 standard deviation for NSLT health gross premum risk 0120 Solvency Capital Requirement 13,866 9 - 0 - 0 0120 Solvency Capital Requirement for business operated in accordance with Art. 4 of Directive 2003/41/EC 0 - 3,866 - 3,866 - 3,866 - 3,866 - 5 - 5 standard deviation for NSLT health gross premum risk - 3,866 - 9 - 5 - 5 standard deviation for NSLT health gross premum risk - 3,866 - 5 standard deviation for NSLT health gross premum risk - 4/djustment factor for non-proportional resk/er risk - 4/djustment factor for non-proportional resk/er risk - 5 - 5 standard deviation for NSLT health gross premum risk - 5 standard deviation for NSLT health gross premum risk - 5 stan	R0040	Health underwriting risk	0		
00070 Intangible asset risk 0 USP Key 00100 Basic Solvency Capital Requirement 13,833 USP Key 0100 Basic Solvency Capital Requirement 13,833 • • 0100 Operational risk 0 13,833 • • 01010 Operational risk 0 0 •	R0050	Non-life underwriting risk	10,123		
0070 Intangible asset risk 0 0100 Basic Solvency Capital Requirement 13,835 0100 Calculation of Solvency Capital Requirement 0 0130 Operational risk 0 0140 Loss-absorbing capacity of technical provisions 0 0150 Loss-absorbing capacity of deferred taxes -399 0160 Capital requirement for business operated in accordance with Art. 4 of Directive 2003/41/EC 0 0170 Solvency Capital Requirement excluding capital add-on 13,866 0180 Capital requirement for business operated in accordance with Art. 4 of Directive 2003/41/EC 0 0170 Capital requirement excluding capital add-on 13,866 0180 Capital requirement for duration-based equity risk sub-module 0 0180 Capital requirement for duration-based equity risk sub-module 0 0180 Total amount of Notional Solvency Capital Requirements for remaining part 0 0180 Total amount of Notional Solvency Capital Requirements for ring fenced funds 0 0180 Diversification effects due to RFF nSCR aggregation for article 304 0 0180 Diversification effects due to RFF nSCR aggregation for article 304	R0060	Diversification	-3,681		
0100 Basic Solvency Capital Requirement 13,835 1 - Increase in the amount of annulty benefits 0100 Operational risk 000 429 0101 Operational risk 000 0102 Capital requirement for business operated in accordance with Art. 4 of Directive 2003/41/EC 0 0102 Solvency Capital Requirement excluding capital add-on 13,866 0102 Capital requirement for business operated in accordance with Art. 4 of Directive 2003/41/EC 0 0102 Solvency Capital Requirement excluding capital add-on 13,866 0102 Capital add-ons already set 0 0102 Solvency capital Requirement 0 0102 Capital add-ons already set 0 0103 Other information on SCR 0 0104 Total amount of Notional Solvency Capital Requirements for remaining part 0 0103 Total amount of Notional Solvency Capital Requirements for matching adjustment portfolios 0 0104 Diversification effects due to RFF nSCR aggregation for article 304 0 0104 Diversification effects due to RFF nSCR aggregation for article 304 0 0104 Diversification effects due to RFF nSCR aggregation for art				USP Key	
Basic Solvency Capital Requirement 13,835 benefits Calculation of Solvency Capital Requirement C0100 For health underwriting risk: 0130 Operational risk 429 0140 Loss-absorbing capacity of technical provisions 0 0155 Loss-absorbing capacity of deferred taxes 399 0166 Capital requirement for business operated in accordance with Art. 4 of Directive 2003/41/EC 0 01700 Capital requirement excluding capital add-on 13,866 01710 Capital add-ons already set 0 01701 Capital requirement for duration-based equity risk sub-module 0 01701 Total amount of Notional Solvency Capital Requirements for remaining part 0 01702 Total amount of Notional Solvency Capital Requirements for ring fenced funds 0 01703 Total amount of Notional Solvency Capital Requirements for matching adjustment portfolios 0 01703 Diversification effects due to RFF nSCR aggregation for article 304 0 01704 Approach to tax rate C0109	R0070	Intangible asset risk	0	For life underv	vriting risk:
9 - None Calculation of Solvency Capital Requirement 13,835 9 - None Calculation of Solvency Capital Requirement C0100 0130 Operational risk 429 0140 Loss-absorbing capacity of technical provisions 399 0150 Loss-absorbing capacity of deferred taxes 399 0160 Capital requirement for business operated in accordance with Art. 4 of Directive 2003/41/EC 0 0170 Capital Requirement excluding capital add-on 13,866 01202 Solvency capital Requirement 13,866 01202 Solvency capital Requirements for remaining part 0 0140 Total amount of Notional Solvency Capital Requirements for remaining part 0 0140 Total amount of Notional Solvency Capital Requirements for ring fenced funds 0 0140 Diversification effects due to RFF nSCR aggregation for article 304 </td <td></td> <td></td> <td></td> <td></td> <td>he amount of annuity</td>					he amount of annuity
Calculation of Solvency Capital Requirement C0100 1 - Increase in the amount of annuity benefits 0130 Operational risk 429 0 0140 Loss-absorbing capacity of technical provisions 0 0 0150 Loss-absorbing capacity of deferred taxes 0 0 0 0160 Capital requirement for business operated in accordance with Art. 4 of Directive 2003/41/EC 0 0 0 - Adjustment factor for non-proportional refinance 01010 Capital add-ons already set 0 0 - Solvency capital requirement excluding capital add-on 13,866 - Standard deviation for NSLT health gross premium risk - Adjustment factor for non-proportional refinance 00100 Capital add-ons already set 0 - Solvency capital requirement for duration-based equity risk sub-module 0 - None 01010 Total amount of Notional Solvency Capital Requirements for remaining part 0 - Standard deviation for non-life gross premium risk - Standard deviation for	R0100	Basic Solvency Capital Requirement	13,835		
0130 Operational risk 429 benefits 0140 Loss-absorbing capacity of technical provisions 0 0 0150 Loss-absorbing capacity of deferred taxes -399 -399 0160 Capital requirement for business operated in accordance with Art. 4 of Directive 2003/41/EC 0 -399 0200 Solvency Capital Requirement excluding capital add-on 13,866 -390 02010 Capital requirement 0 -390 02011 Capital requirement excluding capital add-on 13,866 -390 02012 Capital requirement 0 -390 0120 Capital requirement 13,866 -4/justment factor for non-proportional relisurance 0120 Capital requirement for duration-based equity risk sub-module 0 - 0140 Otat amount of Notional Solvency Capital Requirements for ring fenced funds 0 - 0141 Diversification effects due to RFF nSCR aggregation for article 304 0 - - 0440 Diversification effects due to RFF nSCR aggregation for article 304 0 - - 0440 Diversification effects due to RFF nSCR aggregation for article 304 0 <td></td> <td>Calculation of Solvency Capital Requirement</td> <td>C0100</td> <td></td> <td>•</td>		Calculation of Solvency Capital Requirement	C0100		•
00140 Loss-absorbing capacity of technical provisions 0 00150 Loss-absorbing capacity of deferred taxes -399 00160 Capital requirement for business operated in accordance with Art. 4 of Directive 2003/41/EC 0 0200 Solvency Capital Requirement excluding capital add-on 13,866 00120 Capital add-ons already set 0 00120 Solvency capital requirement 13,866 00120 Solvency capital requirement 0 00120 Capital add-ons already set 0 00200 Solvency capital requirement 13,866 00400 Capital requirement for duration-based equity risk sub-module 0 00410 Total amount of Notional Solvency Capital Requirements for remaining part 0 00420 Total amount of Notional Solvency Capital Requirements for matching adjustment portfolios 0 00440 Diversification effects due to RFF nSCR aggregation for article 304 0	R0130	Operational risk	429	benefits	
13,860 13,860 00100 Capital requirement for business operated in accordance with Art. 4 of Directive 2003/41/EC 0 00200 Solvency Capital Requirement excluding capital add-on 13,866 00210 Capital add-ons already set 0 00210 Solvency capital requirement 0 00400 Capital requirement for duration-based equity risk sub-module 0 00410 Total amount of Notional Solvency Capital Requirements for remaining part 0 00420 Total amount of Notional Solvency Capital Requirements for matching adjustment portfolios 0 00440 Diversification effects due to RFF nSCR aggregation for article 304 0 0240 Approach to tax rate C0109	R0140	Loss-absorbing capacity of technical provisions	0		
00160 Capital requirement for business operated in accordance with Art. 4 of Directive 2003/41/EC 0 00200 Solvency Capital Requirement excluding capital add-on 13,866 00210 Capital add-ons already set 0 00200 Solvency capital requirement 0 00200 Solvency capital requirement excluding capital add-on 13,866 00210 Capital add-ons already set 0 00200 Solvency capital requirement 13,866 00210 Capital requirement 13,866 00210 Capital requirement 13,866 0110 Capital requirement for duration-based equity risk sub-module 0 0110 Total amount of Notional Solvency Capital Requirements for remaining part 0 0110 Total amount of Notional Solvency Capital Requirements for ring fenced funds 0 0110 Total amount of Notional Solvency Capital Requirements for article 304 0 0110 Diversification effects due to RFF nSCR aggregation for article 304 0 0110 Approach to tax rate C0109	R0150	Loss-absorbing capacity of deferred taxes	-399		
30000 Solvency capital Requirement excluding capital add-on 13,000 5 - Standard deviation for NSLT health reserve risk 00210 Capital add-ons already set 0 0 0 00210 Solvency capital requirement 13,866 9 - None 00400 Capital requirement for duration-based equity risk sub-module 0 0 00400 Capital requirement for duration-based equity risk sub-module 0 0 00410 Total amount of Notional Solvency Capital Requirements for remaining part 0 0 00420 Total amount of Notional Solvency Capital Requirements for ring fenced funds 0 0 00430 Total amount of Notional Solvency Capital Requirements for matching adjustment portfolios 0 0 00440 Diversification effects due to RFF nSCR aggregation for article 304 0 9 - None Approach to tax rate C0109 0 9 - None	R0160	Capital requirement for business operated in accordance with Art. 4 of Directive 2003/41/EC	0		
0 Capital add-ons already set 0 reserve risk 00220 Solvency capital requirement 13,866 9 - None 0 Other information on SCR 0 - Adjustment factor for non-proportional reinsurance 0.0400 Capital requirement for duration-based equity risk sub-module 0 - Adjustment factor for non-life underwriting risk: 0.0410 Total amount of Notional Solvency Capital Requirements for remaining part 0 - Standard deviation for non-life gross premium risk 0.0420 Total amount of Notional Solvency Capital Requirements for matching adjustment portfolios 0 - Standard deviation for non-life gross premium risk 0.0440 Diversification effects due to RFF nSCR aggregation for article 304 0 - None Approach to tax rate C0109	R0200	Solvency Capital Requirement excluding capital add-on	13,866		
Other information on SCR 13,000 Other information on SCR 0 00400 Capital requirement for duration-based equity risk sub-module 0 00410 Total amount of Notional Solvency Capital Requirements for remaining part 0 00420 Total amount of Notional Solvency Capital Requirements for ring fenced funds 0 00430 Total amount of Notional Solvency Capital Requirements for matching adjustment portfolios 0 00440 Diversification effects due to RFF nSCR aggregation for article 304 0 Approach to tax rate C0109	R0210	Capital add-ons already set	0		
Other information on SCR 4 - Adjustment factor for non-proportional reinsurance 0400 Capital requirement for duration-based equity risk sub-module 0 0410 Total amount of Notional Solvency Capital Requirements for remaining part 0 0420 Total amount of Notional Solvency Capital Requirements for ring fenced funds 0 0430 Total amount of Notional Solvency Capital Requirements for matching adjustment portfolios 0 0440 Diversification effects due to RFF nSCR aggregation for article 304 0 Approach to tax rate	R0220	Solvency capital requirement	13,866	9 - None	
Other information of SCK reinsurance 00400 Capital requirement for duration-based equity risk sub-module 0 00410 Total amount of Notional Solvency Capital Requirements for remaining part 0 00420 Total amount of Notional Solvency Capital Requirements for ring fenced funds 0 00430 Total amount of Notional Solvency Capital Requirements for matching adjustment portfolios 0 00440 Diversification effects due to RFF nSCR aggregation for article 304 0 00440 Approach to tax rate C0109		Other information on SCD			
0410 Total amount of Notional Solvency Capital Requirements for remaining part 0 premium risk 00420 Total amount of Notional Solvency Capital Requirements for ring fenced funds 0 00430 Total amount of Notional Solvency Capital Requirements for matching adjustment portfolios 0 00440 Diversification effects due to RFF nSCR aggregation for article 304 0 00400 Approach to tax rate C0109	D0400		0	reinsurance	
0420 Total amount of Notional Solvency Capital Requirements for ring fenced funds 0 <td< td=""><td></td><td></td><td></td><td></td><td></td></td<>					
0430 Total amount of Notional Solvency Capital Requirements for matching adjustment portfolios 0 8 - Standard deviation for non-life reserve risk 0440 Diversification effects due to RFF nSCR aggregation for article 304 0 9 - None Approach to tax rate C0109					
0440 Diversification effects due to RFF nSCR aggregation for article 304 0 9 · None Approach to tax rate C0109					
Approach to tax rate C0109	R0440				
	110440	שויפישוויבמנוטו פורפרוש טעפ נט אוד וושכא מצצו פצמנוטו זטו מרנוכנפ שטיי	0	7 - NOR	
10590 Approach based on average tax rate Yes		Approach to tax rate	C0109		
	R0590	Approach based on average tax rate	Yes		

LAC DT

C0130

-399

-399

0

0

0

-399

Calculation of loss absorbing capacity of deferred taxes

R0640 LAC DT

- R0650 LAC DT justified by reversion of deferred tax liabilities
- R0660 LAC DT justified by reference to probable future taxable economic profit

R0670 LAC DT justified by carry back, current year

R0680 LAC DT justified by carry back, future years

R0690 Maximum LAC DT

S.28.01.01 Minimum Capital Requirement - Only life or only non-life insurance or reinsurance activity

	Linear formula component for non-life insurance and reinsurance obligations	C0010		
R0010	MCR _{NL} Result	3,046		
			Net (of reinsurance/SPV) best estimate and TP calculated as a whole	Net (of reinsurance) written premiums in the last 12 months
			C0020	C0030
R0020	Medical expense insurance and proportional reinsurance		0	
R0030	Income protection insurance and proportional reinsurance		0	
R0040	Workers' compensation insurance and proportional reinsurance		0	
R0050	Motor vehicle liability insurance and proportional reinsurance		0	
R0060	Other motor insurance and proportional reinsurance		0	
R0070	Marine, aviation and transport insurance and proportional reinsurance		0	
R0080	Fire and other damage to property insurance and proportional reinsurance		0	
R0090	General liability insurance and proportional reinsurance		108	
R0100	Credit and suretyship insurance and proportional reinsurance		0	
R0110	Legal expenses insurance and proportional reinsurance		0	
R0120	Assistance and proportional reinsurance		0	
R0130	Miscellaneous financial loss insurance and proportional reinsurance		7,819	12,285
R0140	Non-proportional health reinsurance		0	
R0150	Non-proportional casualty reinsurance		0	
R0160	Non-proportional marine, aviation and transport reinsurance		0	
R0170	Non-proportional property reinsurance		59	446
	Linear formula component for life insurance and reinsurance obligations	C0040		
R0200	MCR _L Result	0		
			Net (of reinsurance/SPV) best estimate and TP calculated as a whole	Net (of reinsurance/SPV) total capital at risk
			C0050	C0060
R0210	Obligations with profit participation - guaranteed benefits			
R0220	Obligations with profit participation - future discretionary benefits			
R0230	Index-linked and unit-linked insurance obligations			
R0240	Other life (re)insurance and health (re)insurance obligations			
R0250	Total capital at risk for all life (re)insurance obligations			
	Overall MCR calculation	C0070		
R0300	Linear MCR	3,046		
R0310	SCR	13,866		
R0320	MCR cap	6,239		
R0330	MCR floor	3,466		
R0340	Combined MCR	3,466		
R0350	Absolute floor of the MCR	3,126		

3,466

R0400 Minimum Capital Requirement